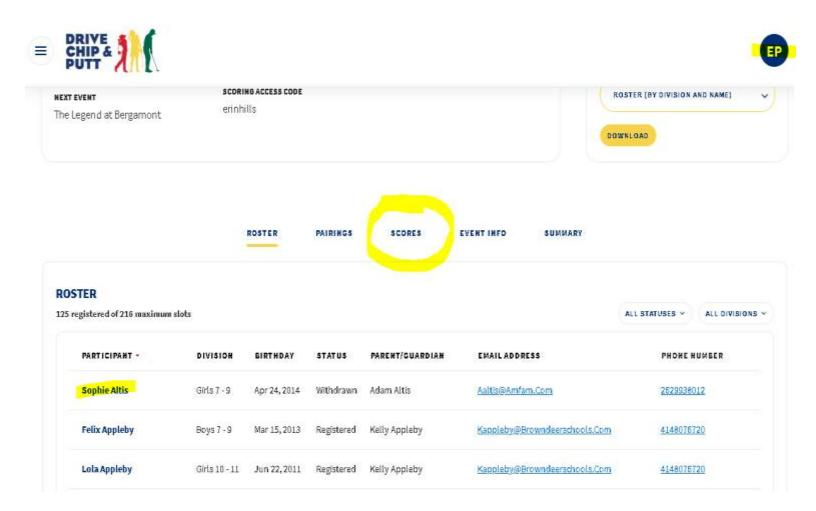
SCORING TUTORIAL – ENTERING SCORES

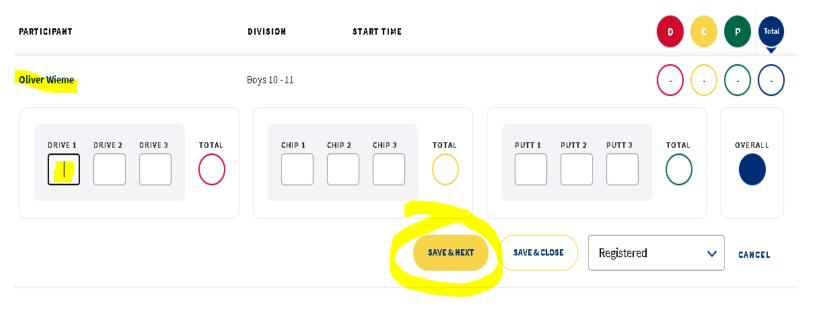
Once logged in on www.drivechipandputt.com, follow the screen shots below. Ask Erika if you have questions!

1. Scroll down and hit "Scores". You can see I am logged in (upper right hand corner.)

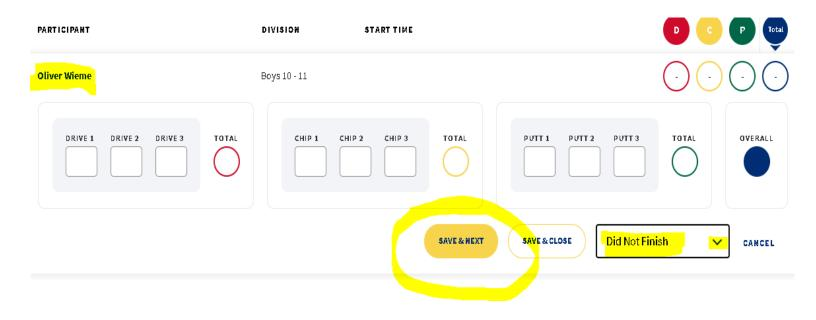


SCORING TUTORIAL – ENTERING SCORES

2. Click the Player's Name & enter scores *in order on how they appear on the scorecard* (remember, this is how ties are broken). Then, hit SAVE & NEXT.

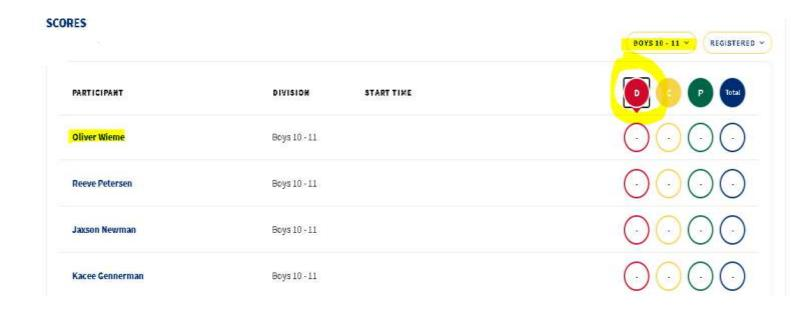


3. If a player did not show, user the Registered drop-down menu to change the player status. Be sure to hit SAVE & NEXT.



SCORING TUTORIAL – ENTERING SCORES

4. Once you are ready for the awards ceremony, sort by SKILL or by OVERALL by clicking on the D C P or TOTAL buttons.



5. Change divisions by clicking on the drop down on the upper right side.

